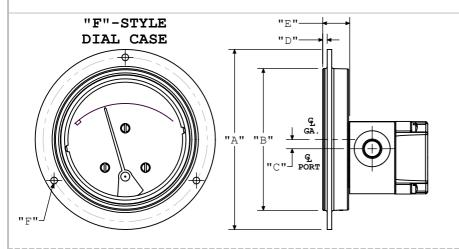


DIAL CASE SIZES & DIMENSIONS

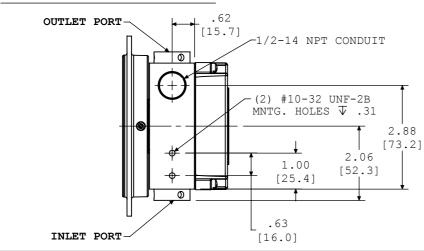
	3.5"	4.5"	6.0"
A	4.25[108.0]	5.25[133.4]	6.68[169.7]
В	3.94[100.1]	4.94[125.5]	6.44[163.6]
С	.25[6.4]	.62[15.7]	1.35[34.3]
D	.13[3.3]	.13[3.3]	.13[3.3]
E	.72[18.3]	.72[18.3]	.75[19.1]

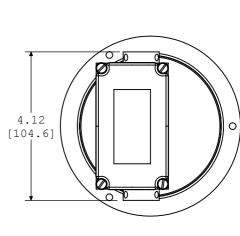


DIAL CASE SIZES & DIMENSIONS

	3.5"	4.5"	6.0"
Α	5.00[127.0]	6.00[152.4]	7.62[193.5]
В	3.94[100.1]	4.94[125.5]	6.44[163.6]
С	.25[6.4]	.62[15.7]	1.35[34.3]
D	.13[3.3]	.13[3.3]	.13[3.3]
E	.72[18.3]	.72[18.3]	.75[19.1]
F	PANEL CUTOUT: Ø4.00 3 MTG. HOLES Ø.187 EQUALLY SPACED ON A Ø4.56 B.C.	PANEL CUTOUT: Ø5.00 3 MTG. HOLES Ø.218 EQUALLY SPACED ON A Ø5.38 B.C.	PANEL CUTOUT: Ø 6.50 3 MTG. HOLES Ø .218 EQUALLY SPACED ON A Ø 7.00 B.C.

PORTING LOCATIONS





SHT. 1 of 1 REV. -